Victaulic Gate Valves Series 771A, 772A







Series 771A

Series 772A

1.0 PRODUCT DESCRIPTION

Available sizes

• 2½" - 12"/DN65 - DN300

Maximum Working Pressure

- RAL 3000- Red: cULus Listed, FM Approved up to 300 psi/2068 kPa/20 bar
- RAL 5001-Blue: FM Approved and Watermark Approved up to 300 psi/2068 kPa/20 bar

Function

- OS&Y: Provides positive shutoff and a quick visual indicator of open or closed position.
- NRS: Provides remote shutoff service, for applications behind a wall or buried.

2.0 CERTIFICATION/LISTINGS







ALWAYS REFER TO ANY NOTIFICATIONS AT THE END OF THIS DOCUMENT REGARDING PRODUCT INSTALLATION, MAINTENANCE OR SUPPORT.

System No.	Location	
Submitted By	Date	

Spec Section	Paragraph	
Approved	Date	



3.0 SPECIFICATIONS - MATERIAL

Series 771A OS&Y Gate Valve

Body: Ductile iron conforming to ASTM A536 Grade 65-45-12 **Body Coating:** Fusion bonded epoxy, RAL 3000 color – Red

Regional Standard for Australia and New Zealand: Fusion bonded epoxy, RAL 5001 color - Blue

Body Gasket: EPDM

Body Bolts: Zinc plated steel

Handwheel: Ductile iron conforming to ASTM A536 Grade 65-45-12 **Handwheel Nut:** Ductile iron conforming to ASTM A536 Grade 65-45-12 **OS&Y Yoke:** Ductile iron conforming to ASTM A536 Grade 65-45-12

Yoke Nut: Bronze, conforming to ASTM B62

Bonnet: Ductile iron conforming to A536 Grade 65-45-12

Bonnet Bolts: Carbon steel conforming to Grade 8.8, zinc plated **Bonnet/Body Coating:** Fusion bonded epoxy (FBE) – RAL 3000 Red

Stem: Type 304 stainless steel

O-Ring Seals: Nitrile

Gate: Ductile iron conforming to ASTM A536 Grade 65-45-12, EPDM coated

Gate Nut: Type 304 stainless steel

Packing: Graphite

Gland: Ductile iron conforming to ASTM A536 Grade 65-45-12

Series 772A NRS Gate Valve

Body: Ductile iron conforming to ASTM A536 Grade 65-45-12 **Body Coating:** Fusion bonded epoxy, RAL 3000 color – Red

Regional Standard for Australia and New Zealand: Fusion bonded epoxy, RAL 5001 color - Blue

Body Gasket: EPDM

Bonnet: Ductile iron conforming to A536 Grade 65-45-12

Bonnet/Body Coating: Fusion bonded epoxy (FBE) - RAL 3000 Red

Thrust Collar: Bronze

Topworks Bolts: Type 304 stainless steel

Nut Cap: Ductile iron conforming to ASTM A536 65-45-12

Stem: Type 304 stainless steel

O-Ring Seals: Nitrile

Gate: Ductile iron conforming to ASTM A536 Grade 65-45-12, EPDM coated

Gate Nut: Type 304 stainless steel

Packing: Graphite

Optional: Indicator Post Flange: Ductile iron conforming to ASTM A536 Grade 65-45-12

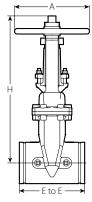
NOTE

• Series 772A Gate valves can be utilized with the Series 773 wall-post indicator and Series 774 upright indicator.

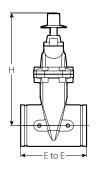


4.0 DIMENSIONS

Series 771A OS&Y and Series 772A NRS Grooved x Grooved







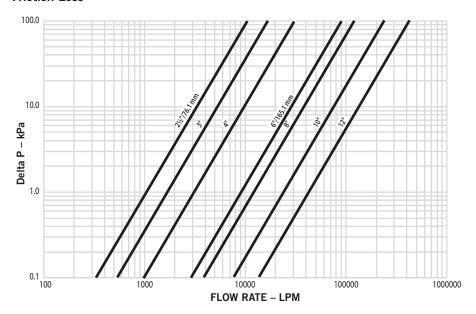
Series 772A NRS

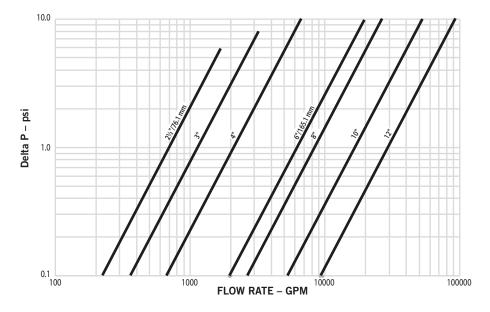
Size			Dimensions				Weight	
Nominal	Actual Outside Diameter	771A A	771A H CLOSED	771A H OPEN	772A H	E to E	Approximate (Each) 771A	Approximate (Each) 772A
inches	inches	inches	inches	inches	inches	inches	Lbs.	Lbs.
DN	mm	mm	mm	mm	mm	mm	kg	kg
21/2	2.875	7.25	13.75	16.63	10.63	7.50	30.5	25.0
	73.0	184	349	422	270	191	13.8	11.3
76.1 mm	3.000	7.25	13.75	16.63	11.02	7.50	31.5	25.0
	76.1	184	349	422	280	191	14.3	11.3
3	3.500	10.00	15.75	18.88	11.63	8.00	42.5	32.0
DN80	88.9	254	400	479	295	203	19.3	14.5
4	4.500	10.00	17.75	21.63	13.75	9.00	49.8	38.0
DN100	114.3	254	451	549	349	229	22.5	17.2
165.1 mm	6.500	12.00	23.25	29.13	18.00	10.50	95.0	76.0
	165.1	305	591	740	457	267	43.0	34.5
6	6.625	12.00	23.25	29.13	18.00	10.50	95.0	76.0
DN150	168.3	305	591	740	457	267	43.0	34.5
8	8.625	14.00	28.75	36.63	21.50	11.50	155.0	126.0
DN200	219.1	356	730	930	546	292	70.3	57.2
10	10.750	17.50	34.75	44.50	25.38	13.00	233	186.0
DN250	273.0	445	883	1130	645	330	105	84.3
12	12.750	17.50	40.13	52.00	28.75	14.00	331	290.0
DN300	323.9	445	1019	1321	730	356	150	131.5

victaulic.com 3

5.0 PERFORMANCE

Series 771A OSY and 772A NRS Grooved x Grooved **Friction Loss**







4

6.0 NOTIFICATIONS



WARNING

- Read and understand all instructions before attempting to install any Victaulic products.
- Always verify that the piping system has been completely depressurized and drained immediately prior to installation, removal, adjustment, or maintenance of any Victaulic products.
- . Wear safety glasses, hardhat, and foot protection.

Failure to follow these instructions could result in death or serious personal injury and property damage.

- These products shall be used only in fire protection systems that are designed and installed in accordance with current, applicable
 National Fire Protection Association (NFPA 13, 13D, 13R, etc.) standards, or equivalent standards, and in accordance with applicable
 building and fire codes. These standards and codes contain important information regarding protection of systems from freezing
 temperatures, corrosion, mechanical damage, etc.
- . The installer shall understand the use of this product and why it was specified for the particular application.
- The installer shall understand common industry safety standards and potential consequences of improper product installation.
- It is the system designer's responsibility to verify suitability of materials for use with the intended fluid media within the piping system and external environment.
- The material specifier shall evaluate the effect of chemical composition, pH level, operating temperature, chloride level, oxygen level, and flow rate on materials to confirm system life will be acceptable for the intended service.

Failure to follow installation requirements and local and national codes and standards could compromise system integrity or cause system failure, resulting in death or serious personal injury and property damage.

7.0 REFERENCE MATERIALS

05.01: Victaulic Seal Selection Guide - Elastomeric Seal Construction

10.01 Victaulic Fire Protection Certifications/Listings Reference Guide

10.92: Victaulic FireLock™ Gate Valves Series 771 and 772

24.01: Victaulic Pipe End Preparation

26.01: Victaulic Design Data

29.01: Victaulic Terms and Conditions of Sale

I-100: Victaulic Field Installation Handbook

User Responsibility for Product Selection and Suitability

Each user bears final responsibility for making a determination as to the suitability of Victaulic products for a particular end-use application, in accordance with industry standards and project specifications, as well as Victaulic performance, maintenance, safety, and warning instructions. Nothing in this or any other document, nor any verbal recommendation, advice, or opinion from any Victaulic employee, shall be deemed to alter, vary, supersede, or waive any provision of Victaulic Company's standard conditions of sale, installation guide, or this disclaimer.

Intellectual Property Rights

victaulic.com

No statement contained herein concerning a possible or suggested use of any material, product, service, or design is intended, or should be constructed, to grant any license under any patent or other intellectual property right of Victaulic or any of its subsidiaries or affiliates covering such use or design, or as a recommendation for the use of such material, product, service, or design in the infringement of any patent or other intellectual property right. The terms "Patented" or "Patent Pending" refer to design or utility patents or patent applications for articles and/or methods of use in the United States and/or other countries.

Note

This product shall be manufactured by Victaulic or to Victaulic specifications. All products to be installed in accordance with current Victaulic installation/assembly instructions. Victaulic reserves the right to change product specifications, designs and standard equipment without notice and without incurring obligations.

Installation

Reference should always be made to the Victaulic installation handbook or installation instructions of the product you are installing. Handbooks are included with each shipment of Victaulic products, providing complete installation and assembly data, and are available in PDF format on our website at www.victaulic.com.

Warranty

Refer to the Warranty section of the current Price List or contact Victaulic for details.

Trademarks

5

Victaulic and all other Victaulic marks are the trademarks or registered trademarks of Victaulic Company, and/or its affiliated entities, in the U.S. and/or other countries.

10.72 13452 Rev C Updated 04/2020 © 2020 Victaulic Company. All rights reserved.

